# Arbuscular Mycorrhiza Fungi Strengthen the Beneficial Effects of Warming on the Growth of *Gynaephora Menyuanensis* Larvae

Kelu Chen<sup>1,5</sup>, Guoxi Shi<sup>1,3</sup>, Wenjing Chen<sup>4,5</sup>, Dangjun Wang<sup>1,2</sup>, Wenying Wang<sup>3</sup>, Zhen Ma<sup>1,2</sup>, Buqing Yao<sup>1,2,\*</sup> and Huakun Zhou<sup>1,2,\*</sup>

<sup>1</sup>The Key Laboratory of Restoration Ecology in Cold Region of Qinghai Province Northwest Plateau Institute of Biology, Chinese Academy of Sciences, Xining Road 23, Xining, 810008, China

<sup>2</sup>State Key Laboratory of Plateau Ecology and Agriculture, Qinghai University Xining, 8100016, China

<sup>3</sup>College of Life Science and Geography, Qinghai Normal University, Xining, 810008, China

<sup>4</sup>Key Laboratory of Mountain Ecological Restoration and Bio-resource Utilization of Chinese Academy of Science, and Ecological Restoration and Biodiversity Conservation Key Laboratory of Sichuan Province, Chengdu Institute of Biology, Chinese Academy of Science, Chengdu 610041, China

<sup>5</sup>University of Chinese Academy of Sciences, Beijing, 100049, China

**Abstract:** Herbivores experience an unprecedented variously impacts of climate warming. Besides, arbuscular mycorrhiza fungi(AMF) also is influence on herbivores through their common host plants. Surprisingly, there are no reports about how AMF affect the responses of herbivores to warming. To close this gap, we conducted a two factors experiment to research the effects of warming, fungicide (AMF suppression), and their interaction on the development of *Gynaephora menyuanensis* larvae, an endemic generalist herbivore species in northeastern Tibetan Plateau, and nitrogen content of *Elymus nutans*, which was the main food of *G. menyuanensis*. Warming significantly advanced the pupation time (PT), expanded the phenomena of protandry and increased the growth rate (GR) of *G. menyuanensis* larvae. Fungicide not affected the development of *G. menyuanensis* larvae, despite their negative effects on the content of *E. nutans*. Warming with fungicide decreased the GR of *G. menyuanensis* compared with warming treatment. In other words, AMF strengthen the beneficial effects of warming to *G. menyuanensis*. This study provides the first evidence of the impacts of AMF on the response of herbivore to warming.

Keywords: Climate warming, Fungicide benomyl, AMF, Gynaephora menyuanensis.

# **1. INTRODUCTION**

Since 1850s, the global surface temperature has increased by about 0.76 °C and is recently predicted to increase 1.1-6.4°C within this century (IPCC 2007). Recent studies have shown that elevated temperatures are beneficial to herbivores by strengthening their predation [2], but these effects depended highly upon herbivores species [3] and the optimum temperature [4]. In addition, other abiotic and biotic factors, such as soil fertility [5, 6], precipitation [7], wind strengthens [8], the belowground insect [9], enemies of herbivores [10], and arbuscular mycorrhiza fungi (AMF) [11-13] can also affect the growth of herbivores through changing interspecific interactions between predations. Among all these factors, AMF is one of the most widely distributed soil organisms, which can form mutualistic associations with the roots of land plant species [14]. AMF can facilitate host plant to uptake mineral elements (N, P etc) in exchange for photosynthesis

from host plant [15]. Most of studies have been showed that AMF affect indirectly the growth of insect herbivores through changing plant growth [16-18]. However, individual effects of elevated temperature or AMF on growth of the insect herbivores have been well reported, but it is little that the interactive effects of elevated temperature and AMF on growth of the insect herbivores. Based on these, we studied the effects of warming and AMF on larvae of grassland caterpillar G. menyuanensis by a field controlled experimental system consisting on the Qinghai-Tibetan Plateau (QTP). This is because that the Qinghai-Tibetan Plateau (QTP) covers 2.5 million km<sup>2</sup> in China, where alpine meadow is the dominant vegetation, and is very sensitive to the climate warming [19].. In this system, Gynaephora menyuanensis is an endemic species in the northeastern on QTP, and uses *Elymus nutans* for its food [19]. We predicted that AMF strengthen the beneficial effects of warming on the growth and development of Gynaephora menyuanensis larvae.

# 2. MATERIALS AND METHODS

#### 2.1. Filed Site and Experimental Design

This study was conducted at the Haibei Alpine Meadow Ecosystem Research Station, which is located

<sup>\*</sup>Address correspondence to this author at the The Key Laboratory of Restoration Ecology in Cold Region of Qinghai Province Northwest Plateau Institute of Biology, Chinese Academy of Sciences, Xining Road 23, Xining, 810008, China; Tel: +86 0971-6133353/; Fax: +86 0971-6143282; E-mail: hkzhou@nwipb.cas.cn; bqyao@nwipb.cas.cn

in the northeastern Qinghai-Tibet Plateau of China (37°37'N, 101°12'E, 3,200m a.s.l.). The climate is characterized with short-cool summer, and longseverely cold winter. The annual mean temperature is -2°C. The annual mean precipitation is 500mm, and > 80% of which occurs during summer. The vegetation in this region is dominated by Kobresia humilis, Festuca Elymus nutans, ovina, Poa pratensis, Carex scabrirostris. Scirpus distigmaticus. Gentiana straminea, Gentiana farreri, Blysmus sinocompressus, and Potentilla nivea. A detailed information refer to the description of Zhao et al. [22].

We designed a two factors experiment consisting of four treatments in March, 2016: no warming and no fungicide (NWNF), no warming and fungicide (NWF), warming and no fungicide (WNF), warming and fungicide (WF). Each treatment has five replicates. The open top chambers (OTCs) had been used to simulate climate warming [23]. We manipulated AMF colonization through applying the fungicide benomyl, which have been used widely to suppress the AMF colonization with minimal effects on other soil microflora in the filed system [24, 25]. In order to suppress the AMF colonization in short-term, we transplanted the plant community into flowerpots (32cm diameter×23cm height) in situ, and used syringes (50ml) to inject 1L benomyl (20g/L) in each pot every 5 days from March until October, 2016.

At 3 April, we caught 1st instar larval *Gynaephora menyuanensis*, and then set *G. menyuanensis* with equal body mass into each pot. Synchronize with this, two circular steel rings were installed at bottom and top of flowerpots, and covered by steel screen with mesh size of 0.2mm×0.2mm, which can prevent the caterpilars from escaping during the experiment.

# 2.2. Measurement of AMF Colonization and *G. Menyuanensis*

Three soil cores (2.5cm diameter×14cm deep) were sampled in October 2016 from each pot. Then, we washed the roots free of soil and estimated the AMF colonization according to Liu and Chen [26]. Development situation of *G. menyuanensis* was recorded every day since the mid of March, 2016. Both weight of the larvae and number of pupation were recorded at 3 July before their pupation. The growth rate (GR) was calculated using the function: GR= (M<sub>f</sub>- $M_i$ )/d, where  $M_f$  and  $M_i$  were final weight and initial weight, and d represented the days between two weighting. Then, we record the pupation time (PT) and

weight the pupae according to Cao *et al.* [27]. After pupation of all caterpillars, we collected the leaves of *Elymus nutans*, a representative graminoid plant in each treatment. They were sun-dried in the field, and oven-dried at  $60^{\circ}$ C on returning to our laboratory.

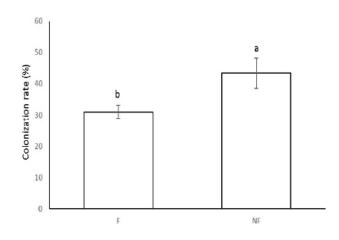
### 2.3. Statistical Analyses

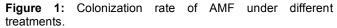
All data met the normal distribution and homogeneity of variance. Two-way analyses of variance (ANOVA) were used to test the effects of warming, benomyl and their interaction on AMF colonization, PT and GR of *G. menyuanensis*. The post hoc multiple comparison was used to illustrate the differences of each variable between treatments at the 95% confidence level ( $P \le 0.05$ ). All analyses were conducted using IBM SPSS Statistics 22.0 (SPSS Inc).

# 3. RESULTS

#### 3.1. AMF Colonization Rate

Fungicide significantly reduced mycorrhiza colonization (F = 57.373, P < 0.001, Table 1). Colonization rate of AMF in all fungicide pot was 29% lower than that in no fungicide pot (Figure 1).

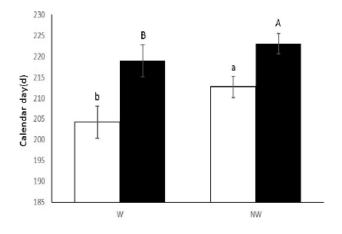




F: fungicide, NF: no fungicide. Letters indicate significant difference at P < 0.05 in descending order.

#### 3.2. PT and GR of Caterpillars

Warming significantly affected the PT of both female and male pupal weight ( $F_{1,14} = 22.188$ ,  $P_{1,14} < 0.001$ ,  $F_{1,16} = 69.597$ ,  $P_{1,16} < 0.001$ ). The advancing of pupation time of female (2%) and male (4%) in the W treatment was stronger than that in NW treatment (Figure **2**). The expanding of difference between the pupation of female and male caterpillars in the W treatment was larger by 25% than that in the NW treatment (Figure **2**). The effects of warming (F = 56.109, P < 0.001), fungicide (F = 9.292, P = 0.003) and their interaction (F = 4.345, P = 0.040) on GR of caterpillars were significant. GRs in the both WNF and WF treatments were higher by 34% and 16% than that tin NWNF treatment (Figure **3**). The GR under WF was lower by 13% than that under WNF (Figure **3**).



**Figure 2:** Pupation time of male (open bars) and female (filled bars) under different treatments.

W: warming, NW: no warming. Letters indicate significant difference at P < 0.05 in descending order.

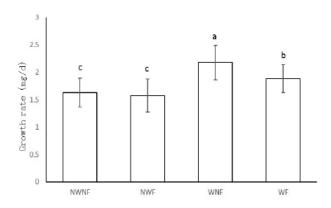


Figure 3: Growth rate of caterpillars under different treatments.

NWNF: no warming with no fungicide, NWF: no warming with fungicide, WNF: warming with no fungicide, WF: warming with fungicide. Letters indicate significant difference at P < 0.05 in descending order.

#### DISCUSSIONS

The life cycle of *G. menyuanensis* consist of larva, pupa, adult and egg [29]. As a holometabola species, they acquire enough energy for their subsequent development and reproduction through their larvae. However, during larva stage, there are some factors threatening their survivability such as extreme

environment, prey of enemy and amensalism [27, 30]. Our results showed that warming advanced the pupation time of *G. menyuanensis*, suggesting warming can help *G. menyuanensis* avoid the some threats of extreme environment, and then increase their generation number and expand their population over the long term [27]. In addition, protandry, as an evolution phenomena under natural selection, is helpful to mate successfully for insects [31]. So, protandry can effectively increased mating success. Although there was no direct protandry evidence of *G. menyuanensis*, the advancing of pupation can indirectly imply its ahead protandry in our study, suggesting that warming could enlarge mating success of *G. Menyuanensis*.

GR represent the energy converting ability of insects. The higher GR means that insects are likely to prevail in competition [33]. There is an optimum temperature range for each insect species, and either the high or low temperature is adverse to their development and reproduction [34]. Considering the cold environment, warming properly is always favorable for the improvement of net primary productivity and the surviving of organism on the QTP [35]. The beneficial impacts of warming on GR of *G. menyuanensis* in this study was in accordance with Yu *et al.* [23].

Previous studies showed also that insects were more sensitive to elevated temperatures in comparison with plant. So, the impacts of warming on herbivores are mainly depended on its direct effects of AMF rather than its indirect effects of through their host plants [2]. The higher nitrogen content of food is, the more rapidly G. menyuanensis development [28], but the reduced nitrogen content of E. nutans induced by fungicide had no influence on the GR of G. menyuanensis (data not shown). However, the combined treatments of both warming and fungicide significantly suppressed the GR of G. menyuanensis. It was likely that warming accelerated the growth of G. menyuanensis, and then increased their demand for the nutrition of changing food [36], and enlarge the impacts of fungicide on G. menyuanensis. In other words, AMF strengthen the beneficial effects of warming on G. menyuanensis by providing them with much nitrogen nutrient. It indicated that elevated fitness of G. menyuanensis induced by AMF would exacerbate the grassland degeneration under the condition of warming [28]. However, AMF can increased plant nutrition and the adaption of the majority of grasses in the long run,, meaning the much quantity and higher quality of food for insect, which in part alleviate the disequilibrium of relation between plants and herbivores [37, 38]. Our findings suggested

that AMF might buffer the adverse impacts of warming on growth of *G. menyuanensis*.

### ACKNOWLEDGEMENTS

We thank PhD. Xinchao Yu, Chunhui Zhang and others in our team and Chenglong Guo from Shanxi Normal University for assistance in both the field and laboratory. This study was supported by a National Key Research and Development Project of China (2016YFC0501901), the National Natural Foundation of China (31672475, 31500427, 31572354, 31472135), the Qinghai Innovation Platform Construction Project (2017-ZJ-Y20), The Open Project of State Key Laboratory of Plateau Ecology and Agriculture, Qinghai University (2017-KF-02), and the Province Natural Foundation of Qinghai (2016-ZJ-Y01, 2016-ZJ-910).

### REFERENCES

- Shaver GR, Canadell J, lii FSC, Gurevitch J, Harte J, Henry G, et al. Global warming and terrestrial ecosystems: A conceptual framework for analysis. Bioscience 2000: 50: 871-882.
  <a href="https://doi.org/10.1641/0006-3568(2000)050[0871:GWATEA]2.0.CO;2">https://doi.org/10.1641/0006-3568(2000)050[0871:GWATEA]2.0.CO;2</a>
- [2] O'Connor MI. Warming strengthens an herbivore-plant interaction. Ecology 2009: 90: 388-398. <u>https://doi.org/10.1890/08-0034.1</u>
- [3] Durak R, Węgrzyn E & Leniowski K. Do all aphids benefit from climate warming? An effect of temperature increase on a native species of temperate climatic zone Cinara juniperi. Ethology Ecology & Evolution 2016: 28: 188-201.
- [4] Lemoine NP, Burkepile DE & Parker JD. Variable effects of temperature on insect herbivory. Peerj 2014: 2: e376-e376. <u>https://doi.org/10.7717/peerj.376</u>
- [5] Megali L, Glauser G & Rasmann S. Fertilization with beneficial microorganisms decreases tomato defenses against insect pests. Agronomy for Sustainable Development 2014: 34: 649-656. https://doi.org/10.1007/s13593-013-0187-0
- [6] Kutyniok M & Müller C. Plant-mediated interactions between shoot-feeding aphids and root-feeding nematodes depend on nitrate fertilization. Oecologia 2013: 173: 1367-1377. https://doi.org/10.1007/s00442-013-2712-x
- [7] Zhu HUI, Wang D, Wang L, Fang J, Sun WEI & Ren B. Effects of altered precipitation on insect community composition and structure in a meadow steppe. Ecological Entomology 2014: 39: 453-461. <u>https://doi.org/10.1111/een.12120</u>
- [8] Barton, BT. Reduced wind strengthens top-down control of an insect herbivore. Ecology 2014; 95: 2375-2381. https://doi.org/10.1890/13-2171.1
- [9] Huang W, Siemann E, Carrillo J & Ding J. Below-ground herbivory limits induction of extrafloral nectar by aboveground herbivores. Annals of Botany 2015: 115: 841-846. <u>https://doi.org/10.1093/aob/mcv011</u>
- [10] Hopper JV & Mills NJ. Novel multitrophic interactions among an exotic, generalist herbivore, its host plants and resident enemies in California. Oecologia 2016; 182: 1117-1128. <u>https://doi.org/10.1007/s00442-016-3722-2</u>

- [11] Tomczak VV, Schweiger R & Müller C. Effects of Arbuscular Mycorrhiza on Plant Chemistry and the Development and Behavior of a Generalist Herbivore. Journal of Chemical Ecology 2016; 1-12. <u>https://doi.org/10.1007/s10886-016-0785-9</u>
- [12] Minton MM, Barber NA & Gordon LL. Effects of arbuscular mycorrhizal fungi on herbivory defense in two Solanum (Solanaceae) species. Plant Ecology and Evolution 2016; 149: 157-164. <u>https://doi.org/10.5091/plecevo.2016.1176</u>
- [13] Kula A & Hartnett D. Effects of mycorrhizal symbiosis on aboveground arthropod herbivory in tallgrass prairie: an in situ experiment. Plant Ecology 2015: 216: 589-597. <u>https://doi.org/10.1007/s11258-015-0461-0</u>
- [14] Wang B & Qiu YL. Phylogenetic distribution and evolution of mycorrhizas in land plants. Mycorrhiza 2006; 16: 299-363. <u>https://doi.org/10.1007/s00572-005-0033-6</u>
- [15] Fitter A, Helgason T & Hodge A. Nutritional exchanges in the arbuscular mycorrhizal symbiosis: implications for sustainable agriculture. Fungal Biology Reviews 2011; 25: 68-72. https://doi.org/10.1016/j.fbr.2011.01.002

[16] Balestrini R. Biological Potential of Arbuscular Mycorrhizal Fungi. In Bioformulations: for Sustainable Agriculture 2016 (pp. 127-135, Springer). https://doi.org/10.1007/978-81-322-2779-3 6

- [17] Borowicz VA. The impact of arbuscular mycorrhizal fungi on plant growth following herbivory: A search for pattern. Acta Oecologica 2013; 52: 1-9. https://doi.org/10.1016/j.actao.2013.06.004
- [18] Koricheva J, Gange AC & Jones T. Effects of mycorrhizal fungi on insect herbivores: a meta-analysis. Ecology 2009; 90: 2088-2097. https://doi.org/10.1890/08-1555.1
- [19] Chen H, Zhu Q, Peng C, Wu N, Wang Y, Fang X, Gao Y et al. The impacts of climate change and human activities on biogeochemical cycles on the Qinghai-Tibetan Plateau. Global Change Biology 2013; 19: 2940-2955. <u>https://doi.org/10.1111/gcb.12277</u>
- [20] Gullan PJ. The insects: an outline of entomology. Journal of Insect Conservation 2015; 39: 231-232.
- [21] Wang YP, Wu H & Xu HC. Biological and ecological bases of using insect as a bio-indicator to asses forest health. Chinese Journal of Applied Ecology 2008; 19: 1625-1630.
- [22] Zhao X & Zhou X. Ecological Basis of Alpine Meadow Ecosystem Management in Tibet: Haibei Alpine Meadow Ecosystem Research Station. Ambio 1999; 28: 642-647.
- [23] Yu XC, Chen KL, Yao BQ, Ma Z, Wang WY, Wang HC et al. Effects of simulated warming on the growth and development of Gynaephora menyuanensis larvae. Acta Ecologica Sinica 2016; 36: 8002-8007.
- [24] Hartnett DC & Wilson GWT. The role of mycorrhizas in plant community structure and dynamics: lessons from grasslands. Plant & Soil 2002; 244: 319-331. https://doi.org/10.1023/A:1020287726382
- [25] Smith MD, Hartnett DC & Rice CW. Effects of long-term fungicide applications on microbial properties in tallgrass prairie soil. Soil Biology & Biochemistry 2000; 32: 935-946. https://doi.org/10.1016/S0038-0717(99)00223-0
- [26] Liu R & Chen Y. Mycorrhizology. China Science, Beijing 2007.
- [27] Cao H, Zhu WY & Zhao XQ. Effects of warming and grazing on growth and development of the grassland caterpillar(Gynaephora menyuanensis). Acta Prataculturae Sinica 2016; 25: 268-272.
- [28] Cao H, Zhao X, Wang S, Zhao L, Duan J, Zhang Z et al. Grazing intensifies degradation of a Tibetan Plateau alpine meadow through plant–pest interaction. Ecology &

Evolution 2015; 5: 2478-2486. https://doi.org/10.1002/ece3.1537

- [29] Yan L. Studies of taxonomy, geographic distribution in Gynaephora genus and life-history strategies on Gynaephora menyuanensis, PhD Thesis]. Lanzhou: Lanzhou University 2006.
- [30] Xi X, Griffin JN & Sun S. Grasshoppers amensalistically suppress caterpillar performance and enhance plant biomass in an alpine meadow. Oikos 2013; 122: 1049-1057. <u>https://doi.org/10.1111/j.1600-0706.2012.00126.x</u>
- [31] Carvalho MC, Queiroz PCD & Ruszczyk A. Protandry and female size-fecundity variation in the tropical butterfly Brassolis sophorae. Oecologia 1998; 116: 98-102. <u>https://doi.org/10.1007/s004420050567</u>
- [32] Yan L, Jiang XL & Wang G. Characterization of larvae development in Gynaephora menyuanensis (Lepidoptera:Lymantriidae). Acta Pratacultural Science 2005; 90-95.
- [33] Gutiérrez S, Michalakis Y, Munster MV & Blanc S. Plant feeding by insect vectors can affect life cycle, population genetics and evolution of plant viruses. Functional Ecology 2013; 27: 610-622. <u>https://doi.org/10.1111/1365-2435.12070</u>

Received on 17-09-2018

Accepted on 28-11-2018

Published on 27-12-2018

DOI: http://dx.doi.org/10.15377/2409-9813.2018.05.3

© 2018 Chen et al.; Avanti Publishers.

This is an open access article licensed under the terms of the Creative Commons Attribution Non-Commercial License (http://creativecommons.org/licenses/by-nc/3.0/), which permits unrestricted, non-commercial use, distribution and reproduction in any medium, provided the work is properly cited.

- [34] Ratte HT. Temperature and Insect Development. Environmental Physiology & Biochemistry of Insects 1985; 33-66.
- [35] Zhou HK, Zhou XM & Zhao XQ. A preliminary study of the influence of simulated greenhouse effect on a Kobresia humilis meadow. Acta Phytoecologica Sinica 2000; 24: 547-553.
- [36] Danger M, Daufresne T, Lucas F, Pissard S & Lacroix G. Does Liebig's Law of the Minimum Scale up from Species to Communities? Oikos 2008; 117: 1741-1751. https://doi.org/10.1111/j.1600-0706.2008.16793.x
- [37] Jankong P & Visoottiviseth P. Effects of arbuscular mycorrhizal inoculation on plants growing on arsenic contaminated soil. Chemosphere 2008; 72: 1092-1097. <u>https://doi.org/10.1016/j.chemosphere.2008.03.040</u>
- [38] Liu J, Wu L, Wei S, Xiao X, Su C, Jiang P, Song Z, Wang T & Yu Z. Effects of arbuscular mycorrhizal fungi on the growth, nutrient uptake and glycyrrhizin production of licorice (Glycyrrhiza uralensis Fisch). Plant Growth Regulation 2007; 52: 29-39. https://doi.org/10.1007/s10725-007-9174-2